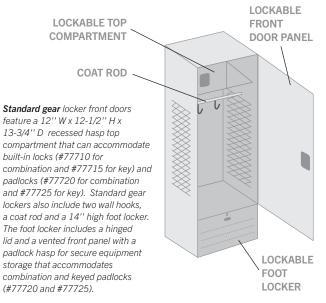
24" Wide Standard Gear Lockers

24" WIDE STANDARD GEAR LOCKERS SOLID DOOR AND VENTED DOOR

Constructed of 16 gauge steel, Salsbury standard gear lockers are ideal when a secure environment for equipment, uniforms, clothing and many other applications is needed. Standard gear lockers are available with a solid front door panel (#71024) or a vented front door panel (#72024). Doors open from left to right and are attached to the gear locker with four (4) heavy duty hinges allowing for smooth operation. Measuring 24" deep, standard gear lockers are two (2) feet wide and six (6) feet high. They are available in a gray, tan or blue powder coated finish and as unassembled or assembled units. Standard gear lockers feature a 13-3/4" deep upper shelf with a 12" W x 12-1/2" H x 13-3/4" D top compartment that includes a recessed hasp. They also include two (2) single wall hooks, a coat rod and a 14" high foot locker. The foot locker includes a hinged lid and a vented front panel with a padlock hasp for secure equipment storage. Built-in locks (#77710 for combination and #77715 for key) and padlocks (#77720 for combination and #77725 for key) are available as options upon request for the master door and the interior top compartment. Combination and keyed padlocks (#77720 and #77725) are available as options upon request for the foot lockers. See standard gear locker options and locks on page 39.

STANDARD GEAR LOCKER FEATURES



Note: It is recommended that all lockers be wall and/or floor anchored.

For units without front door panels, see open access lockers on pages 36-37 See ALL benches on pages 74-75

Current Pricing and Volume Discounts Available at Lockers.com!










DESCRIPTION

71024^{1,2} - Gear Locker with Solid Door

UNIT SIZE

24'' W x 72'' H x 24'' D

WEIGHT 190 lbs.





72024

DESCRIPTION

72024^{1,2} - Gear Locker with Vented Door

UNIT SIZE 24" W x 72" H x 24" D

WEIGHT 185 lbs.

STANDARD GEAR LOCKER OPTIONS AND LOCKS

MODEL	DESCRIPTION
77710	Built-in lock - combination style
77711	Master control key - for built-in combination lock #77710
77715	Built-in lock - key style with (2) keys
77716	Master control key - for built-in key lock #77715
77799	Key blanks - for #77715 built-in locks - box of (50)
77720	Padlock - combination style
77721	Master control key - for combination padlock #77720
77725	Padlock - key style with (2) keys
77729	Key blanks - for #77725 key padlocks - box of (50)
77760	Name / number plate - 2-1/4" W x 1-3/8" H - engraved



#77710




#77715











² Specify











Note: Built-in locks are pre-installed on assembled lockers.





