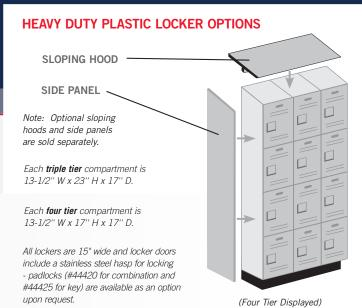
# 15" Wide Heavy Duty Plastic Lockers Triple Tier & Four Tier

## 15" WIDE HEAVY DUTY PLASTIC LOCKERS TRIPLE TIER AND FOUR TIER

Constructed of 1/2" thick high density polyethylene (HDPE), 15-43000 series and 15-44000 series water resistant 15" wide triple tier and four tier heavy duty plastic lockers are ideal for pool areas, gyms and places with high humidity. 15" wide triple tier and four tier heavy duty plastic lockers include a 3" H x 15" D black plastic base and are six (6) feet high (add 3" for the base) and 18" deep. 15" wide heavy duty plastic lockers feature a gray, tan or blue finish and include a 1-5/8" W x 5/8" H name / number plate (custom engraving #44460 is available as an option upon request). One wide lockers are 15" wide and three (3) wide lockers are 45" wide. All locker doors include a stainless steel hasp for locking - padlocks (#44420 for combination and #44425 for key) are available as an option upon request. Matching sloping hoods (#44452 for one wide and #44454 for three (3) wide - order separately) and side panels (#44433 for lockers without sloping hoods and #44434 for lockers with sloping hoods - order separately) provide a finished look and are available as an option upon request. One wide heavy duty plastic lockers are available as fully assembled units only. Three (3) wide heavy duty plastic lockers are also available as fully assembled units only and require minor assembly.



Note: It is recommended that lockers be wall and/or floor anchored.

### Ideal for high humidity environments

Volume Discount Pricing Available at Lockers.com!







### TRIPLE TIER LOCKERS

#### 15" WIDE TRIPLE TIER - SIX FEET HIGH

MODEL	COMPARTMENT SIZE	WEIGHT	PRICE

ONE WIDE - unit size: 15" W x 72" H x 18" D (75" H with base)

15-43168<sup>1</sup> 13-1/2" W x 23" H x 17" D 115 lbs. \$675.00

MODEL COMPARTMENT SIZE WEIGHT PRIC	MODEL	COMPARTMENT SIZE	WEIGHT	PRICI
------------------------------------	-------	------------------	--------	-------

**THREE WIDE** - unit size: 45" W x 72" H x 18" D (75" H with base)

15-43368<sup>1</sup> 13-1/2" W x 23" H x 17" D 345 lbs. \$1,950.00





15-43168

15-43368

15" Wide Heavy Duty Plastic Lockers with optional side panels displayed

(order side panels separately)

## **FOUR TIER LOCKERS**

#### 15" WIDE FOUR TIER - SIX FEET HIGH

MODEL	COMPARTMENT SIZE	WEIGHT	PRICE

**ONE WIDE** - unit size: 15" W x 72" H x 18" D (75" H with base)

15-44168<sup>1</sup> 13-1/2" W x 17" H x 17" D 120 lbs. \$725.00

MODEL	COMPARTMENT SIZE	WEIGHT	PRICE

**THREE WIDE** - unit size: 45" W x 72" H x 18" D (75" H with base)

15-44368<sup>1</sup> 13-1/2" W x 17" H x 17" D 360 lbs. \$2,100.00





15-44168

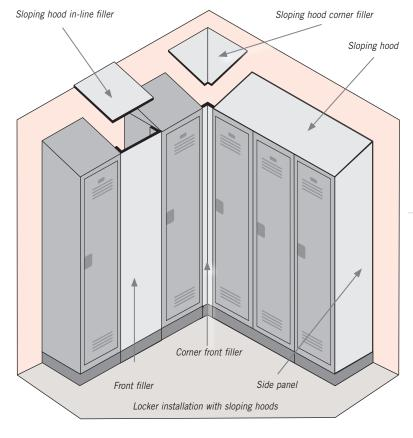
15-44368

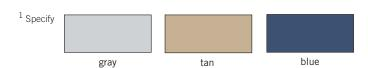
1 Specify gray tan blue





# Heavy Duty Plastic Locker Options & Locks





#### SLOPING HOODS AND SIDE PANELS

Sloping hoods and side panels easily attach to heavy duty plastic lockers and provide a finished look to an individual locker or a row of lockers.

#### **SLOPING HOODS**

MODEL	DESCRIPTION	WEIGHT	PRICE
FOR 12" V	VIDE LOCKERS		
$44451^{1}$	Sloping hood - for 12" wide lockers - one wide	5 lbs.	\$125.00
$44453^{1}$	Sloping hood - for 12" wide lockers - three (3) wide	e 15 lbs.	\$275.00
FOR 15" V	VIDE LOCKERS		
44452 <sup>1</sup>	Sloping hood - for 15" wide lockers - one wide	6 lbs.	\$150.00
$44454^{1}$	Sloping hood - for 15" wide lockers - three (3) wide	e 18 lbs.	\$325.00
FOR 18" V	VIDE LOCKERS		
44818 <sup>1</sup>	Sloping hood - for 18" wide lockers - one wide	7 lbs.	\$175.00
44838 <sup>1</sup>	Sloping hood - for $18$ " wide lockers - three (3) wide	e 21 lbs.	\$375.00

#### **SIDE PANELS**

MODEL	DESCRIPTION	WEIGHT	PRICE
44433 <sup>1</sup>	Side panel - without sloping hood	15 lbs.	\$150.00
$44434^{1}$	Side panel - with sloping hood	15 lbs.	\$160.00

#### **LOCKER FILLERS**

Fillers are an ideal option for locker installations that encounter obstructions such as pipes, columns and other obstacles. Corner and in-line flat top fillers overlap the existing locker units and are easily attached providing a professional appearance to the locker installation. Locker fillers can be easily field cut for custom installations.

#### **TOP FILLERS - IN-LINE**

MODEL	DESCRIPTION	WEIGHT	PRICE
44448 <sup>1</sup>	Flat top filler - in-line - 15" wide	5 lbs.	\$90.00
44488 <sup>1</sup>	Sloping hood filler - in-line - 15" wide	5 lbs.	\$100.00

#### TOP FILLERS - CORNER

MODEL	DESCRIPTION	WEIGHT	PRICE
44438 <sup>1</sup>	Flat top filler - corner	6 lbs.	\$100.00
44478 <sup>1</sup>	Sloping hood filler - corner	6 lbs.	\$190.00

#### FRONT FILLERS - VERTICAL

MODEL	DESCRIPTION	WEIGHT	PRICE
44465 <sup>1</sup>	Front filler - vertical - 15" wide - 72" high	20 lbs.	\$150.00
44464 <sup>1</sup>	Front filler - vertical - corner - 72" high	10 lbs.	\$90.00

#### HEAVY DUTY PLASTIC LOCKER LOCKS AND NAME / NUMBER PLATES

MODEL	DESCRIPTION	PRICE
44420	Padlock - combination style	\$10.00
44421	Master control key - for combination padlock #44420	\$10.00
44425	Padlock - key style with two (2) keys	\$10.00
44429	Key blanks - for #44425 key padlocks - box of (50)	\$35.00
44460	Name / number plate - 1-5/8" W x 5/8" H - engraved	\$3.00



#44420 Combinatio padlock



#44425 Key padlock with (2) keys



#44460 Name / number plate - engraved



